

Durham Campus

Business Communication and Human Resources Management Dual Post-Graduate Certificate

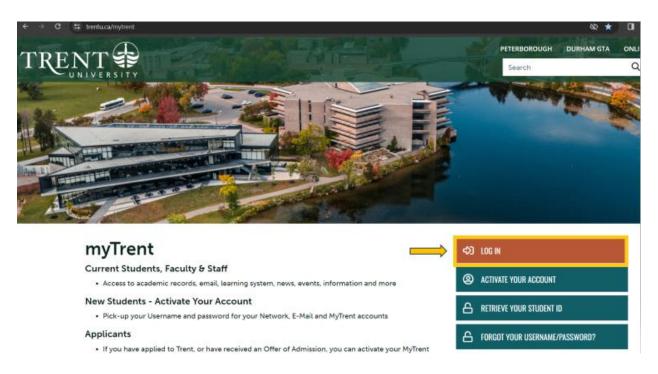
Registration Guide
Summer Term
May 2, 2024 Entry

Registration Steps

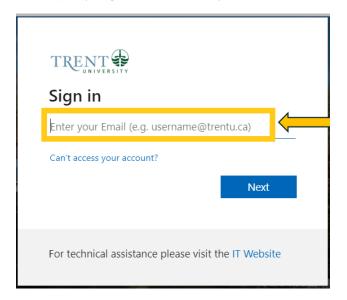
1. In the search bar, type https://www.trentu.ca/mytrent/



2. To the right of the screen > click Log In



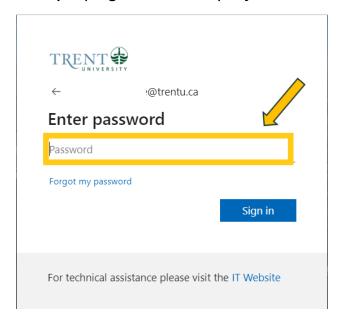
3. Enter your **Trent email address** (<username>@trentu.ca)



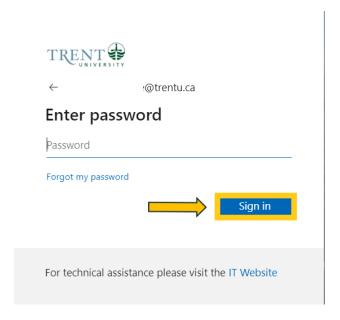
4. Click Next



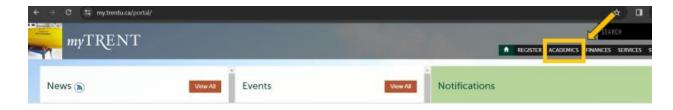
5. Enter your password



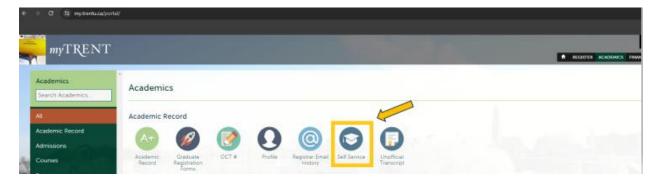
6. Click Sign in



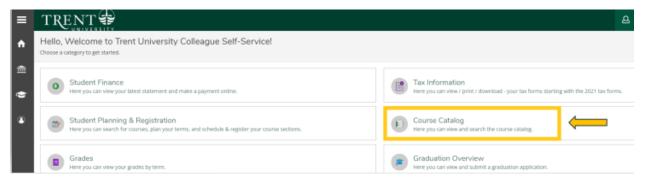
7. At the top right corner of myTrent portal, click **Academics** tabs



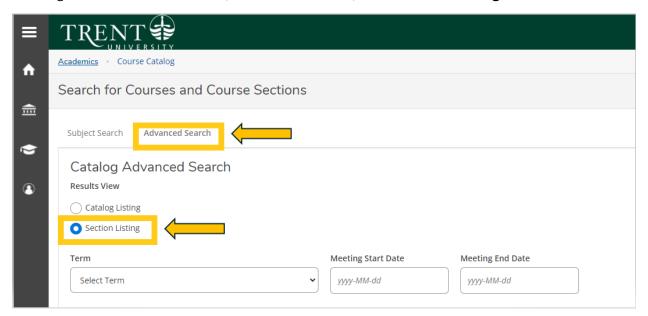
8. Within the Academics Tab, under the Academic Record header > click **Self Service** (blue image of **graduation cap**)



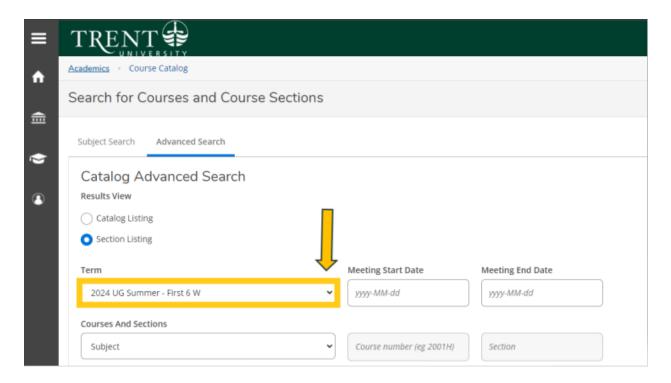
9. Once redirected to Self Service, click on Course Catalog



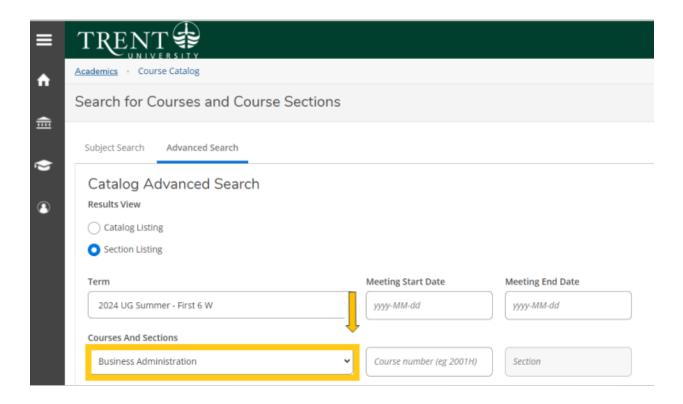
10. Using the Advanced Search Tab, under Results View, select Section Listing



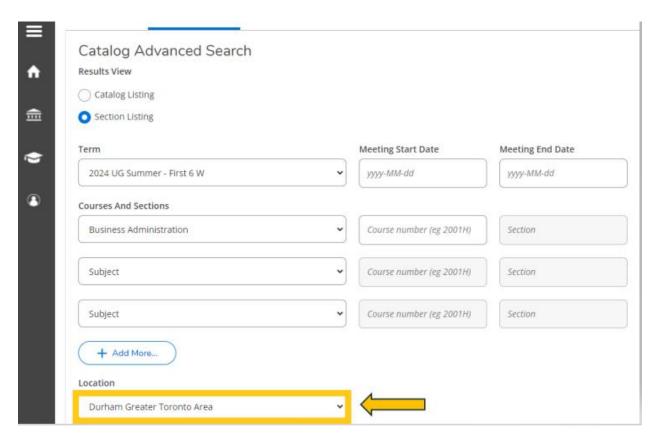
11. Under Term, select 2024 UG Summer - First 6 W from the drop-down menu



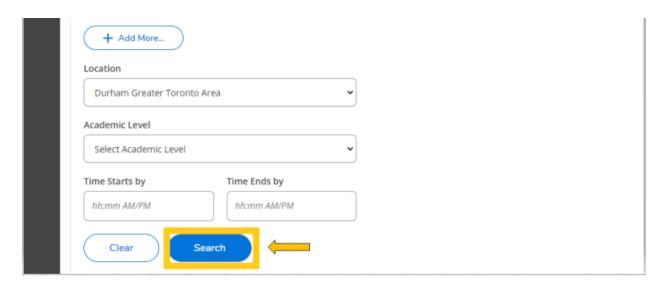
12. Under Courses And Sections, select Business Administration from the drop-down menu



13. Under Location, select **Durham Greater Toronto Area** from the drop-down menu



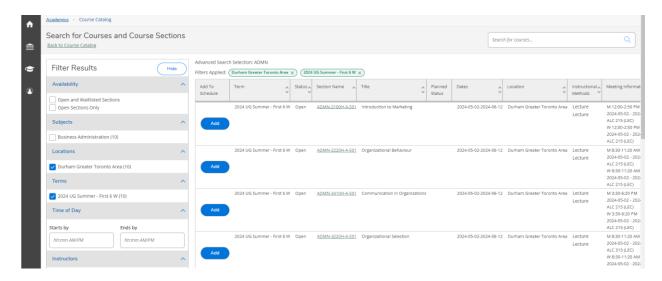
14. Click Search



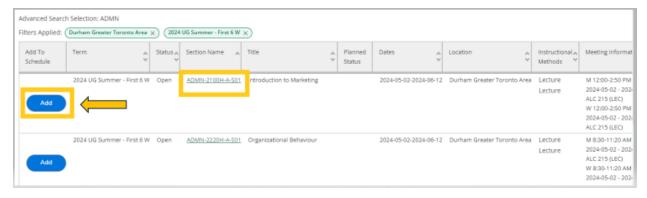
15. You will be directed to the course listing page. You will need to scroll through this page to locate the required in-person S61 courses. The courses will appear in numerical order. On this step you are planning your courses.

The required in-person S61 courses are:

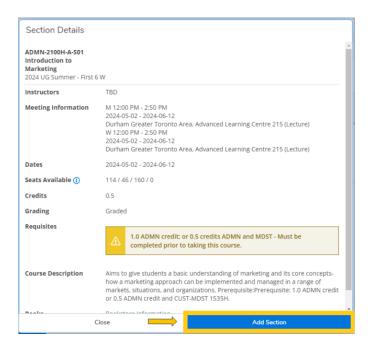
- ADMN 2100H: Intro to Marketing (Summer Session 1-S61)
 - o ADMN-2100H-A-S01
 - o In-person Durham Campus, Building ALC, Section A
- ADMN 2220H: Organizational Behaviour (Summer Session 1 S61)
 - o ADMN-2220H-A-S01
 - o In-person Durham Campus, Building ALC, Section A



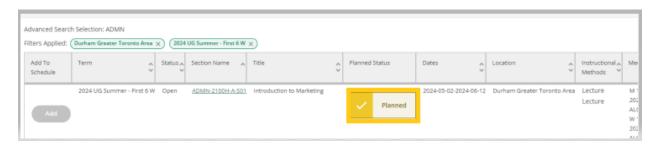
16. Locate ADMN-2100H-A-S01 > click Add



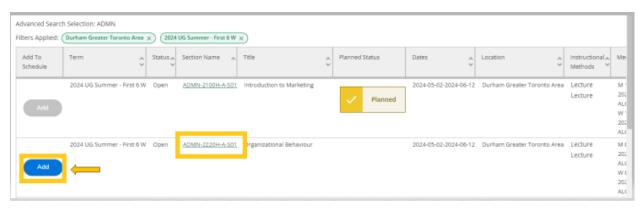
17. A pop-up menu will appear with additional course information, click **Add Section** (bottom right of screen)



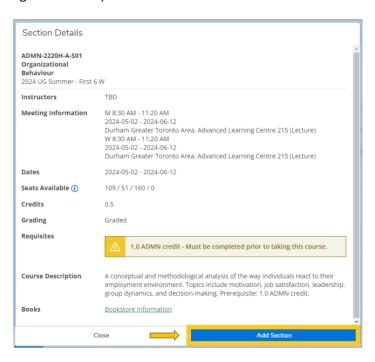
18. The course will then show as 'Planned', registration is not complete



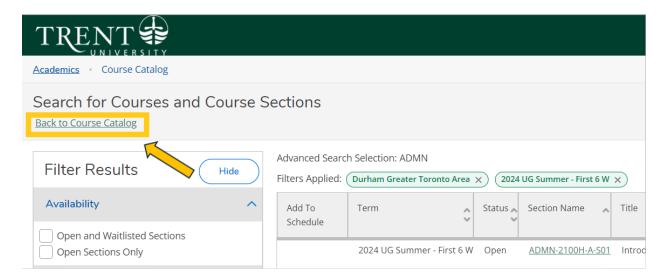
19. Locate next S61 course, ADMN-2220H-A-S01 > click Add



20. A pop-up menu will appear with additional course information, click **Add Section** (bottom right of screen)

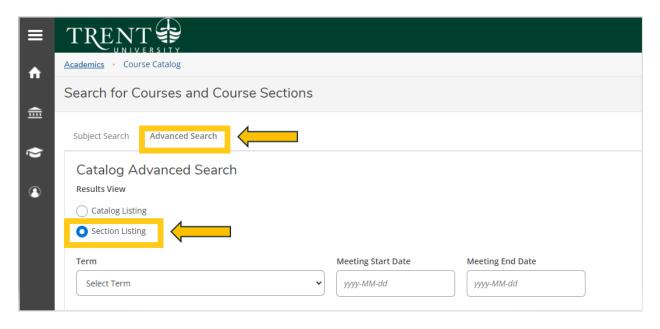


21. Once you have added the in-person S61 required courses > click **Back to Course Catalog** in the top left hand corner of the page

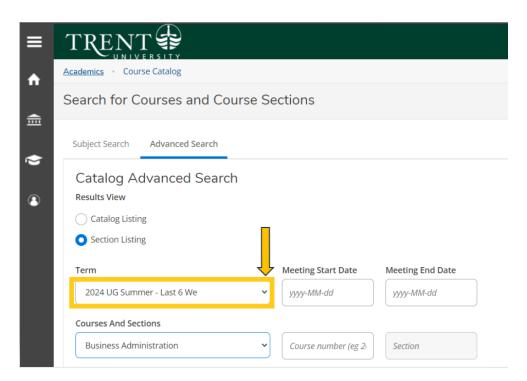


22. You will now need to choose the required in-person course for S62, this is the second half of the summer term.

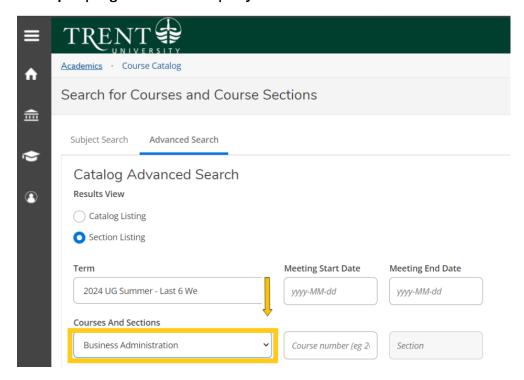
Using the Advanced Search Tab, under Results View, select Section Listing



23. Under Term, select 2024 UG Summer - Last 6 We from the drop-down menu



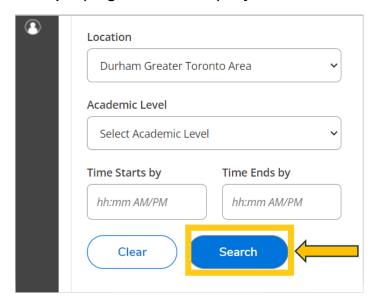
24. Under Courses And Sections, select Business Administration from the drop-down menu



25. Under Location, select **Durham Greater Toronto Area** from the drop-down menu

Catalog Listing			
Section Listing			
Term		Meeting Start Date	Meeting End Dat
2024 UG Summer - Last 6 We	~	yyyy-MM-dd	yyyy-MM-dd
Courses And Sections			
Business Administration	~	Course number (eg 2	Section
Subject	•	Course number (eg 2	Section
Subject	•	Course number (eg 2	Section
+ Add More			

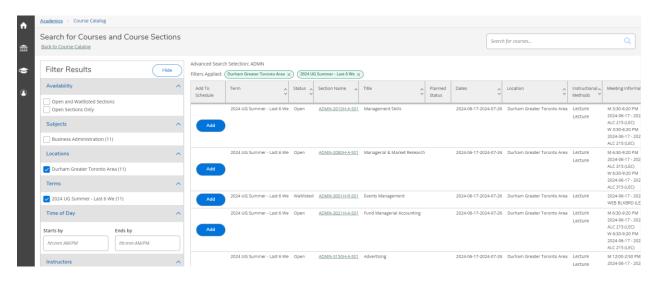
26. Click Search



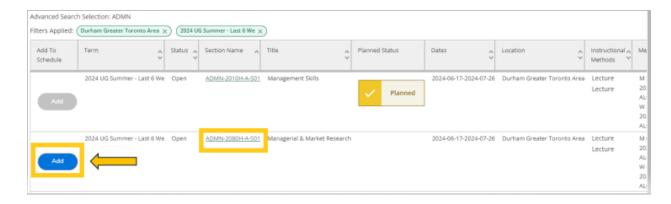
27. You will be directed to the course listing page. You will need to scroll through this page to locate the required in-person S62 course. The courses will appear in numerical order. On this step you are planning your courses.

The required in-person S62 course is:

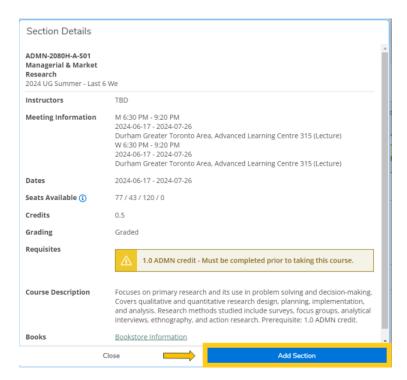
- ADMN 2080H: Managerial and Market Research (Summer Session 2-S62)
 - o ADMN-2080H-A-S01
 - o In-person Durham Campus, Building ALC, Section A



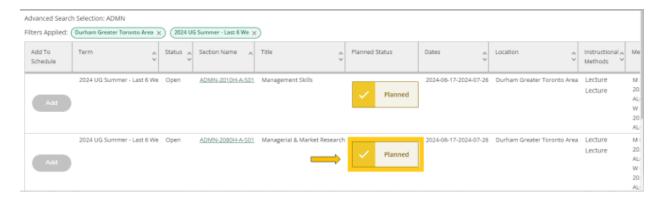
28. Locate ADMN-2080H-A-S01 > click Add



29. A pop-up menu will appear with additional course information, click **Add Section** (bottom right of screen)

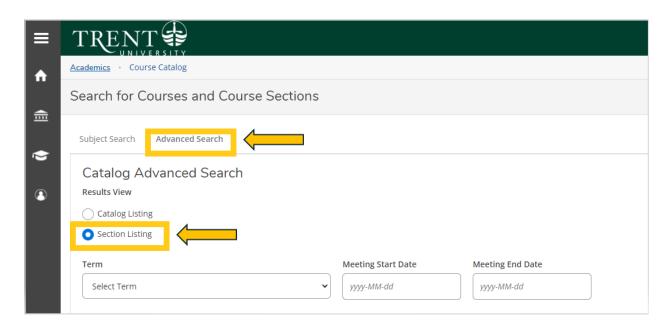


30. The course will then show as 'Planned', registration is not complete

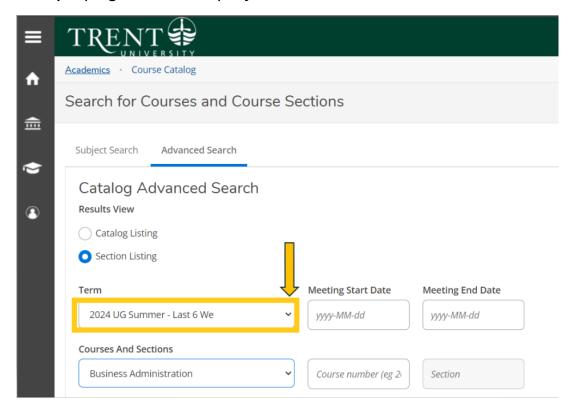


31. You will now need to choose your required S62 web course, this is the second half of the summer term.

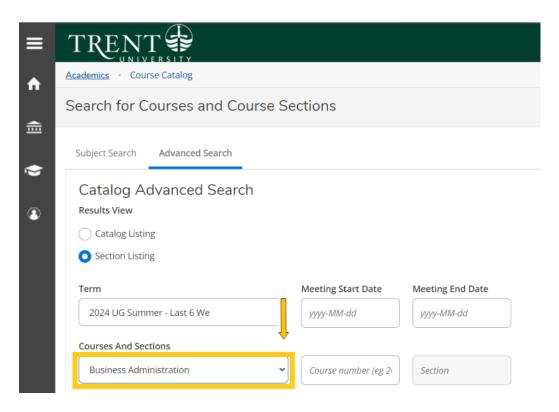
Using the Advanced Search Tab, under Results View, select Section Listing



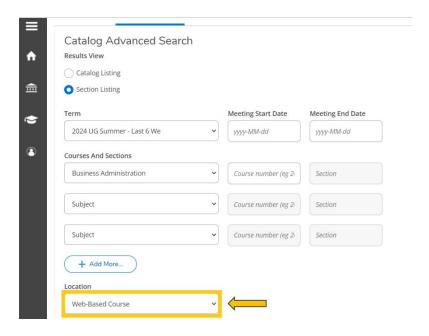
32. Under Term, select 2024 UG Summer - Last 6 We from the drop-down menu



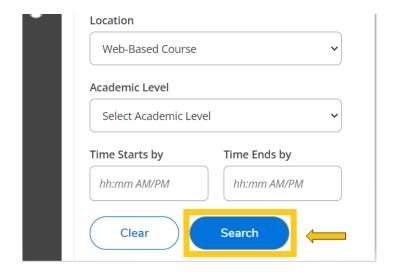
33. Under Courses And Sections, select Business Administration from the drop-down menu



34. Under Location, select Web-Based Course from the drop-down menu



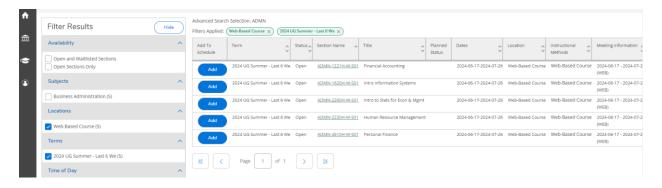
35. Click Search



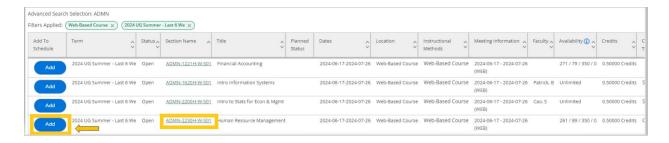
36. You will be directed to the course listing page. You will need to scroll through this page to locate the required S62 web course. The courses will appear in numerical order. On this step you are planning your courses.

The required Web S62 course is:

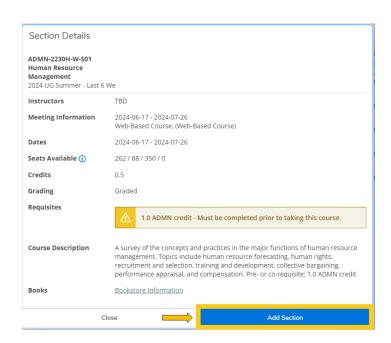
- ADMN 2230H: Human Resource Management (Summer Session 2-S62)
 - o ADMN-2230H-W-S01
 - o Web-Based Course, Section W



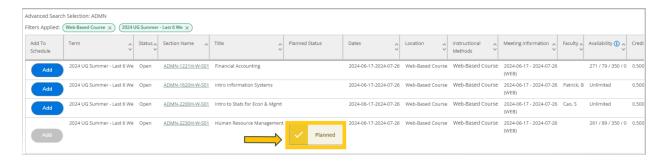
37. Locate ADMN-2230H-W-S01 > click Add



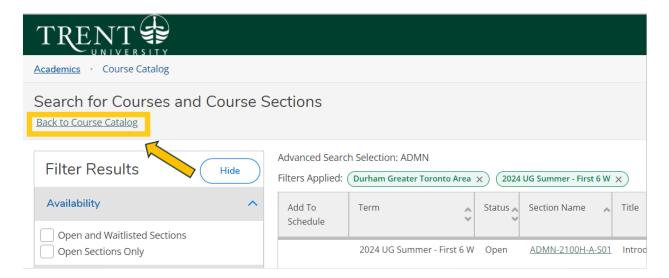
38. A pop-up menu will appear with additional course information, click **Add Section** (bottom right of screen)



39. The course will then show as 'Planned', registration is not complete

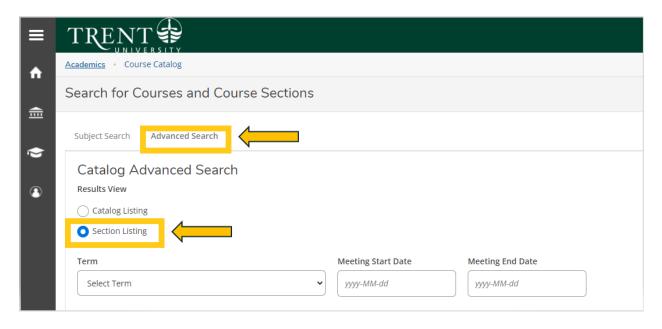


40. Once you have added the S62 required web course > click **Back to Course Catalog** in the top left hand corner of the page

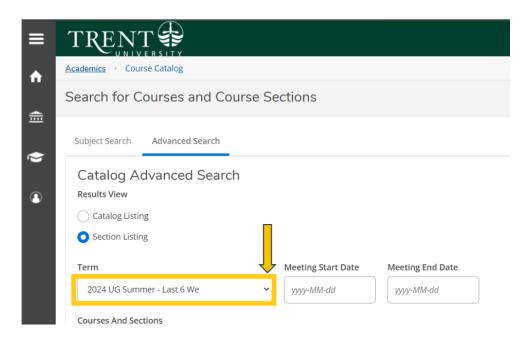


41. You will now need to choose the required in-person Communications course for S62, this is the second half of the summer term.

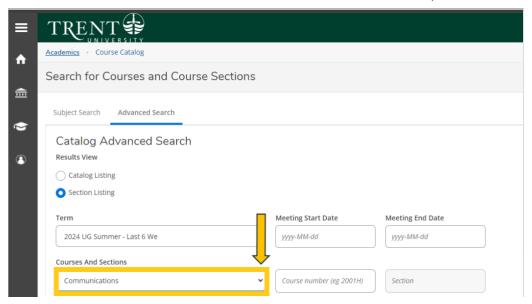
Using the Advanced Search Tab, under Results View, select Section Listing



42. Under Term, select 2024 UG Summer - Last 6 We from the drop-down menu



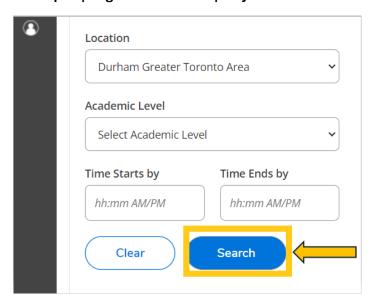
43. Under Courses And Sections, select **Communications** from the drop-down menu



44. Under Location, select **Durham Greater Toronto Area** from the drop-down menu

Catalog Advanced Search		
Results View		
Catalog Listing		
Section Listing		
Term	Meeting Start Date	Meeting End Date
2024 UG Summer - Last 6 We	yyyy-MM-dd	yyyy-MM-dd
Courses And Sections		
Communications	Course number (eg 2001H)	Section
Subject	Course number (eg 2001H)	Section
Subject	Course number (eg 2001H)	Section
+ Add More		
Location		

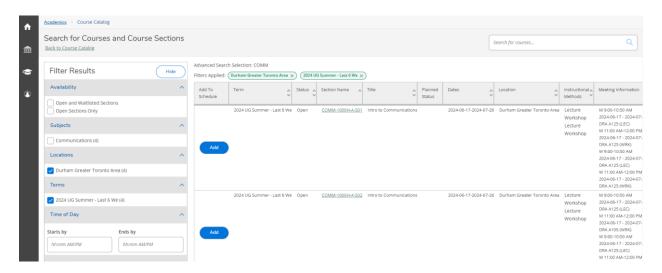
45. Click Search



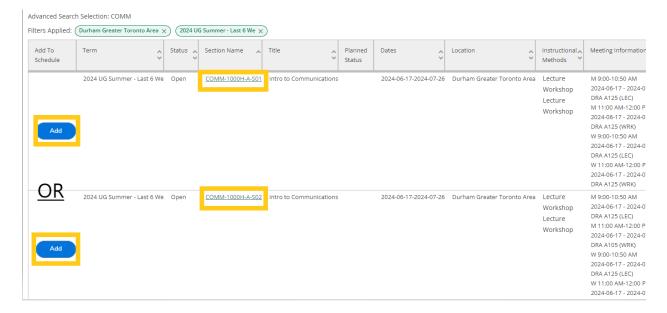
46. You will be directed to the course listing page. You will need to scroll through this page to locate the required in-person Communications S62 course. The courses will appear in numerical order. On this step you are planning your courses.

The required in-person Communications S62 course is:

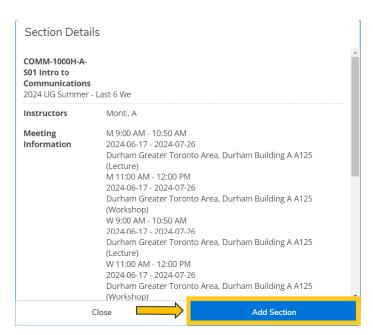
- COMM 1000H: Introduction to Communication (Summer Session 2-S62)
 - o COMM-1000H-A-S01 or COMM-1000H-A-S02
 - Thornton Campus, Section 1 or 2



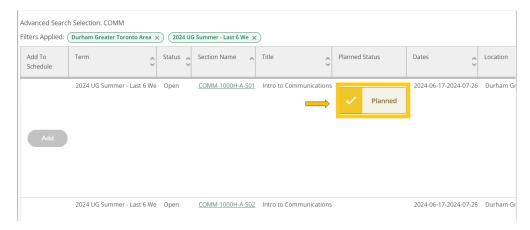
47. Locate COMM-1000H-A-S01 or COMM-1000H-A-S02> click Add



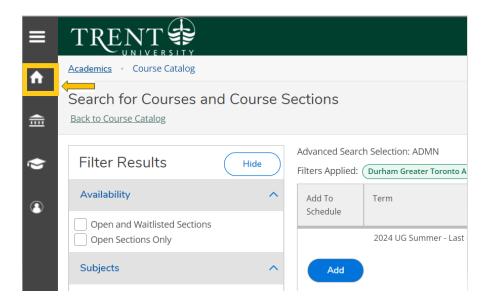
48. A pop-up menu will appear with additional course information, click **Add Section** (bottom right of screen)



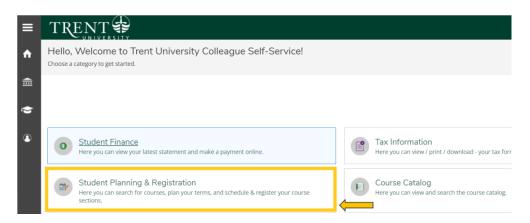
49. The course will then show as 'Planned', registration is not complete



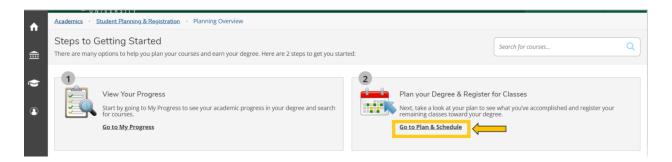
50. Once you have added the required S62 courses to your plan > go to **left navigation pane** > click on the **House**. This step will ensure you register for the courses.



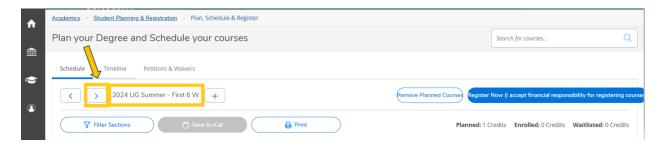
51. Click on 'Student Planning & Registration'. This is where you will register for your courses.



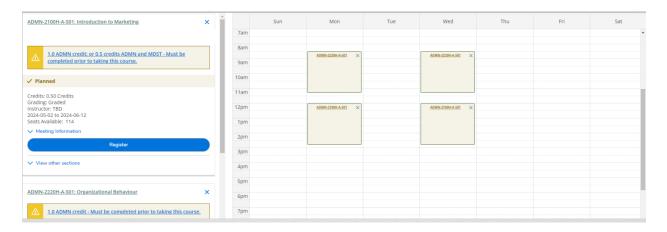
52. Click on "Go to Plan & Schedule"



53. Click the right arrow to locate the term: 2024 UG Summer - First 6 W



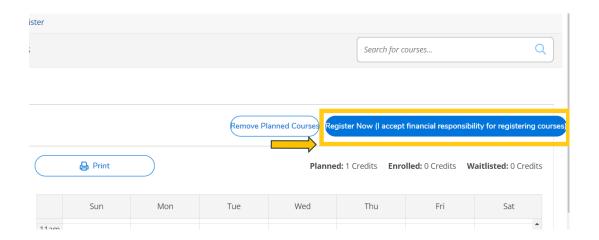
54. You will see all the **S61** (first 6 weeks) planned courses in yellow/brown. Courses in yellow/brown are planned and not registered.



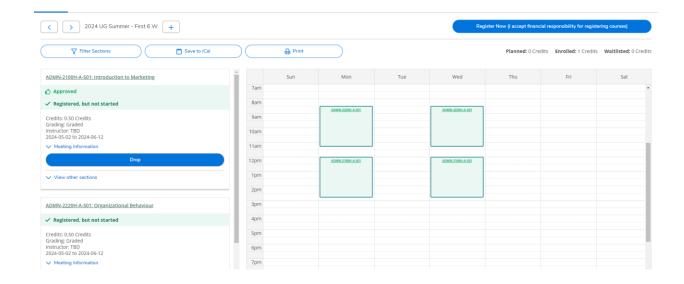
55. Click the blue 'Register Now (I accept financial responsibility for registering courses' button in the top right corner to register in the S61 (first 6 weeks courses).

If you receive an error regarding pre-requisites, please email businesscertificates@trentu.ca

If you receive an error that your offer has not yet been accepted, please email admissions@trentu.ca



56. Your courses will turn green once you have successfully registered in the S61 courses.



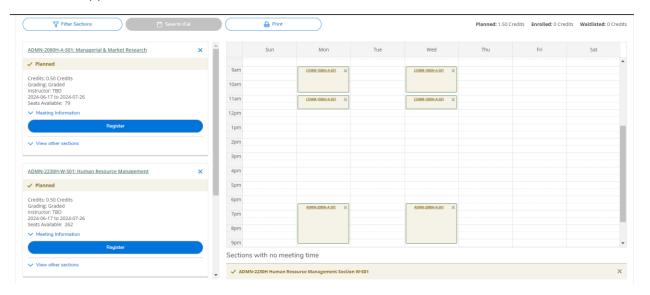
57. Next you will register for your **\$62** courses (second 6 week courses).

Click the right arrow to locate the term: 2024 UG Summer - Last 6 We



58. You will see all the **S62** (last 6 weeks) planned courses in yellow/brown. Courses in yellow/brown are planned and not registered.

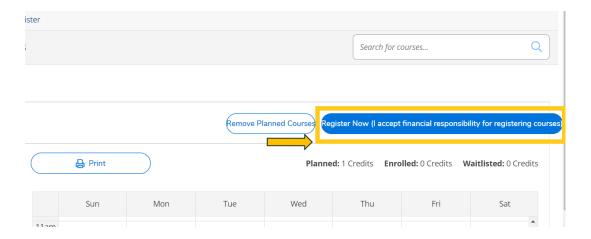
Note web courses will not appear in the calendar as they do not have a set-time. The web course will appear at the bottom of the calendar with the course code and name.



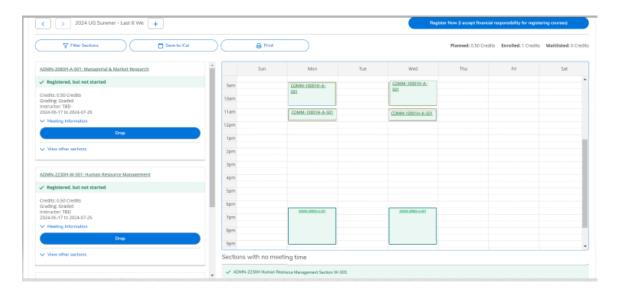
59. Click the blue 'Register Now (I accept financial responsibility for registering courses' button in the top right corner to register in the S62 (last 6 weeks courses).

If you receive an error regarding pre-requisites, please email <u>businesscertificates@trentu.ca</u>

If you receive an error that your offer has not yet been accepted, please email admissions@trentu.ca



60. Your courses will turn green once you have successfully registered in the S62 courses.



54. Congratulations, you are now registered for your summer term courses for the **Durham Human** Resources, Marketing and Entrepreneurship Dual Post-Graduate Certificate!

Reminder: The last day to change/add courses is May 2, 2024. After this date, no changes can be made.